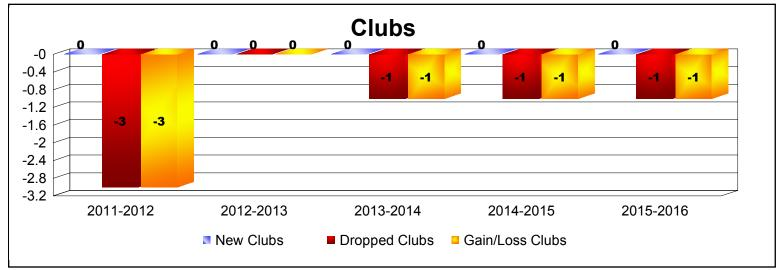
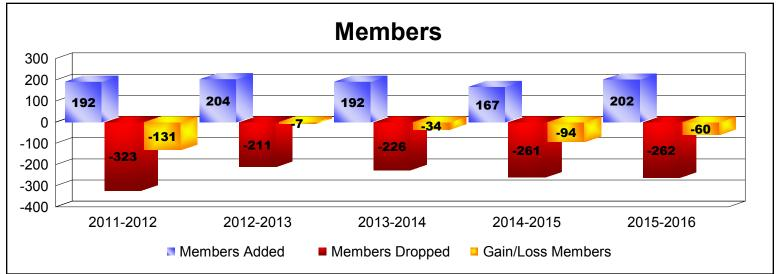
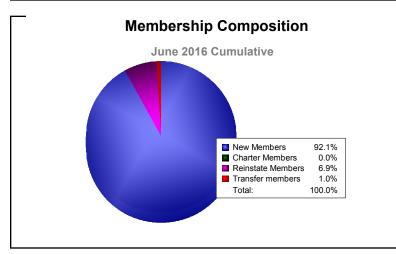
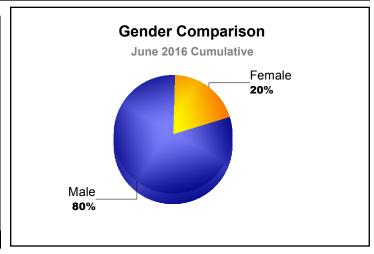
District 1 J As of June 2016 Cumulative

Year	New Clubs	Dropped Clubs	Gain/ Loss Clubs	New Members	Charter Members	Reinstate Members	Transfer Members	Total Member Added	Total Members Dropped	Gain/ Loss Members
2011-2012	0	-3	-3	167	0	12	13	192	-323	-131
2012-2013	0	0	0	184	0	9	11	204	-211	-7
2013-2014	0	-1	-1	182	1	4	5	192	-226	-34
2014-2015	0	-1	-1	147	1	11	8	167	-261	-94
2015-2016	0	-1	-1	186	0	14	2	202	-262	-60
Average	0	-1	-1	173	0	10	8	191	-257	-65









MBR0065 Page 1 of 1 9/15/2016 10:40:53AM